Number 3

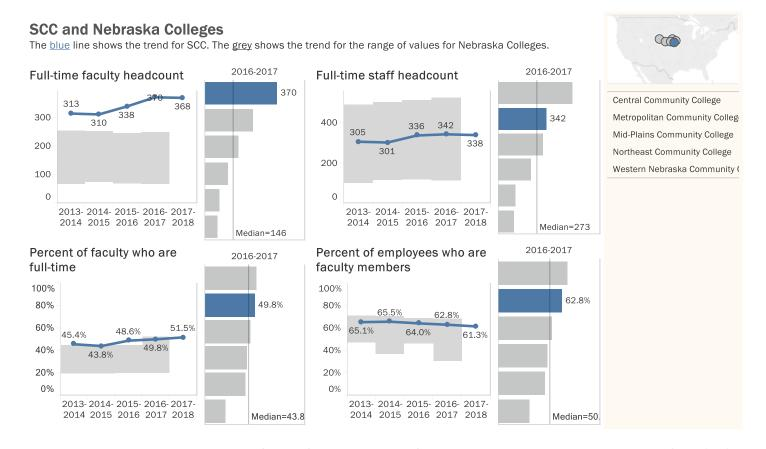
Winter 2019

## **Strategic Metrics and Peer Comparisons**

Southeast

In November 2018, Southeast Community College released the third annual Strategic Planning Annual Report. Several metrics in the report were drawn from information that is reported to other agencies or organizations for compliance or benchmarking purposes. Because these data are available for other schools, we have peer data to provide context for SCC's performance. The metrics shown in this document are those drawn from the Human Resources collection from IPEDS. The specific metrics are: (1) number of full-time faculty employed; (2) number of full-time staff members, which *includes* administrators, professional staff, and support staff members, (3) the percent of faculty who are full-time, and (4) the percent of employees who are faculty members.

For each metric, this document shows (1) the values for SCC with a blue line, (2) the range of values for each peer group (Nebraska colleges, CCPE-defined peers, and IPEDS-defined peers) using a grey bar, and (3) the institution-specific values for the most recent complete year with SCC shown in blue. The availability of these metrics for peer schools is always delayed since IPEDS must review, validate, and compile the data before it is made available. For this reason, we have 2017-18 data for SCC but not the peer schools. Similarly, institutions have the option to forego reporting IPEDS HR data in even years; some peers did so.

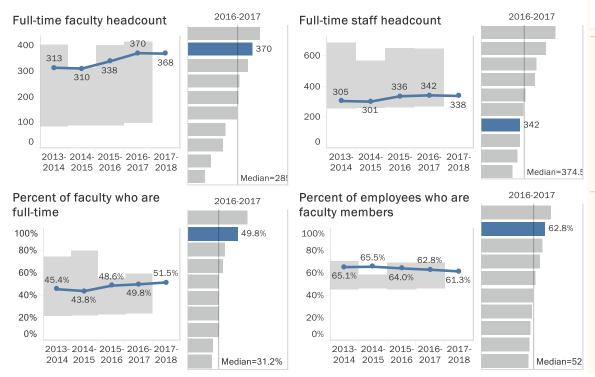


An interactive version of this information can be found on the IR web site at https://tabsoft.co/2AIQERu

The mission of Southeast Community College is to empower and transform its students and the diverse communities it serves. The SCC Office of Institutional Research contributes to this mission by providing and promoting the effective use of valid data in decision-making, planning, and communication (Strategic Objective 9.8). *The Nine Point Eight Series* has been developed to communicate some of the information developed for decision-making and planning purposes. For more information, contact *ir@southeast.edu*.

## **SCC and CCPE Peer Group**

The blue line shows the trend for SCC. The grey shows the trend for the range of values for CCPE Peer Group.

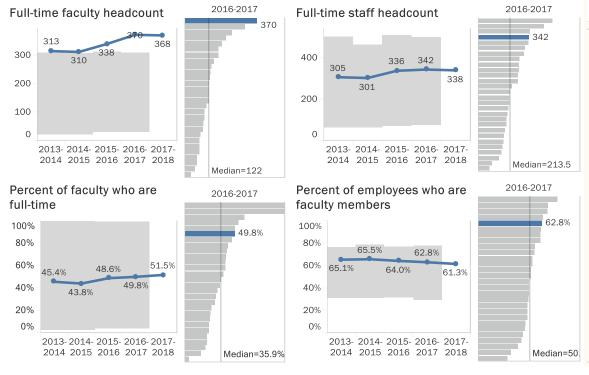




Cape Fear Community College
Cochise County Community Coll
College of Lake County
Des Moines Area Community Co
Elgin Community College
Guilford Technical Community C
Hinds Community College
Joliet Junior College
Kirkwood Community College

## **SCC and IPEDS Peer Group**

The blue line shows the trend for SCC. The grey shows the trend for the range of values for IPEDS Peer Group.





Arapahoe Community College Bates Technical College Central Community College City Colleges of Chicago-Kennec City Colleges of Chicago-Malcolr City Colleges of Chicago-Richard Cochise County Community Coll Elgin Community College Fox Valley Technical College GateWay Community College Gateway Technical College John A Logan College Kaskaskia College Lake Land College Lincoln Land Community College Merritt College Northcentral Technical College Northeast Iowa Community Coll-Parkland College Prairie State College Rio Salado College South Louisiana Community Col Southwestern Illinois College St Philip's College Walla Walla Community College Waukesha County Technical Co Western Iowa Tech Community

## www.southeast.edu/institutional-research/home

SCC is an equal opportunity educator and employer.

SCC es un patrono con Igualdad de Oportunidades en el Empleo y la Educación.